UNITED STATES SECURITIES AND EXCHANGE COMMISSION

Washington, D.C. 20549

FORM 8-K

CURRENT REPORT
Pursuant to Section 13 or 15(d)
of the Securities Exchange Act of 1934

Date of Report (Date of earliest event reported): November 12, 2024

ABSCI CORPORATION

(Exact name of registrant as specified in its charter)

Delaware (State or other jurisdiction of incorporation) 001-40646 (Commission File Number) 85-3383487 (I.R.S. Employer Identification No.)

18105 SE Mill Plain Blvd Vancouver, WA 98683 (Address of principal executive offices, including zip code)

(360) 949-1041 (Registrant's telephone number, including area code)

Not Applicable (Former Name or Former Address, if Changed Since Last Report)

		(· · · · · · · · · · · · · · · · · · ·			
Checl	k the appropriate box below if the Form 8-K filing is intended to simultaneously sati	sfy the filing obligation of the registrant under any of the	e following provisions:		
	Written communications pursuant to Rule 425 under the Securities Act (17 CFR 2	230.425)			
	Soliciting material pursuant to Rule 14a-12 under the Exchange Act (17 CFR 240).14a-12)			
	Pre-commencement communications pursuant to Rule 14d-2(b) under the Exchar	age Act (17 CFR 240.14d-2(b))			
	Pre-commencement communications pursuant to Rule 13e-4(c) under the Exchange	ige Act (17 CFR 240.13e-4(c))			
Secur	rities registered pursuant to Section 12(b) of the Act:				
	Title of each class	Trading Symbol(s)	Name of each exchange on which registered		
	Common Stock, \$0.0001 par value per share	ABSI	The Nasdaq Global Select Market		
Indica chapte		in Rule 405 of the Securities Act of 1933 (§ 230.405 of the Securities Act of 1933)	this chapter) or Rule 12b-2 of the Securities Exchange Act of 1934 (§ 240.12b-2 of this		
Emer	ging growth company ⊠				
If an emerging growth company, indicate by check mark if the registrant has elected not to use the extended transition period for complying with any new or revised financial accounting standards provided pursuant to Section 13(a) of the Exchange Act.					

Item 2.02. Results of Operations and Financial Condition.

On November 12, 2024, Absci Corporation (the "Company") announced its financial results for the third quarter ended September 30, 2024. A copy of the press release is being furnished as Exhibit 99.1 to this Current Report on Form 8-K

The information contained in Item 2.02 of this Current Report on Form 8-K, together with Exhibit 99.1 hereto, is being furnished and shall not be deemed to be "filed" for the purposes of Section 18 of the Securities Exchange Act of 1934, as amended (the "Exchange Act"), or otherwise subject to the liabilities of that section and shall not be incorporated by reference in any filing under the Securities Act of 1933, as amended, or the Exchange Act, except as shall be expressly set forth by specific reference in such filing.

Item 8.01. Other Events.

On November 12, 2024, the Company updated its corporate presentation for use in meetings with investors, analysts and others. A copy of the corporate presentation is filed as Exhibit 99.2 to this Current Report on Form 8-K and is incorporated by reference into this Item 8.01.

Item 9.01. Financial Statements and Exhibits.

(d) Exhibits

99.1 Press Release issued by the Company on November 12, 2024, furnished herewith.

99.2 Corporate Presentation, Fall 2024.

SIGNATURE

Pursuant to the requirements of the Securities Exchange Act of 1934, the registrant has duly caused this report to be signed on its behalf by the undersigned hereunto duly authorized.

Date: November 12, 2024

/s/ Shelby Walker Shelby Walker Chief Legal Officer



Absci Reports Business Updates and Third Quarter 2024 Financial and Operating Results

Successfully delivered AI de novo designed antibody sequences to AstraZeneca, fulfilling first milestone under collaboration

Entered into collaboration with Twist Bioscience to design a novel antibody using generative AI

VANCOUVER, Wash. and NEW YORK, November 12, 2024 – Absci Corporation (Nasdaq: ABSI), a data-first generative AI drug creation company, today reported financial and operating results for the quarter ended September 30, 2024.

"The recent progress we have made across our portfolio of internal and partnered programs illustrates our commitment to delivering results," said Sean McClain, Founder and CEO. "Through achieving a milestone in our collaboration with AstraZeneca, adding a new partnership with Twist, and continuing to advance each of our own proprietary internal programs, the last few months represent another period of solid execution for Absci."

Recent Highlights

- Successfully delivered Al *de novo* designed antibody sequences to AstraZeneca in fulfillment of the first milestone under the companies' Al-driven drug discovery collaboration, first announced in December 2023. The collaboration combines Absci's Integrated Drug Creation™ platform with AstraZeneca's expertise in oncology with the goal to deliver an Al-designed antibody against an oncology target.
- Entered into a collaboration with Twist Bioscience to design a novel therapeutic using Al. Under the collaboration, the companies will integrate their industry-leading platforms to accelerate the design and development of a novel antibody therapeutic for a key biological target that potentially impacts multiple disease areas.
- Continuing to advance ABS-101, ABS-201, and ABS-301 programs through preclinical studies, and expecting to advance at least one additional internal asset program to a lead stage
 this year.

Internal Pipeline Updates, Anticipated Program Progress, and 2024 Outlook

- ABS-101 (potential best-in-class anti-TL1A antibody): Last month, at Festival of Biologics Europe 2024, Absci gave a presentation titled "Development of an Al designed therapeutic anti-TL1A antibody for IBD." A poster containing additional data was also shared at this event, a copy of which can be found on Absci's website. Absci continues to advance ABS-101 through IND-enabling studies, plans to initiate Phase 1 clinical studies for ABS-101 in the first half of 2025, and continues to expect an interim data readout in the second half of 2025.
- ABS-201 (potential best-in-class antibody for undisclosed dermatology target): ABS-201 is designed for an undisclosed dermatological indication with significant unmet need, where the efficacy of the pharmacological standard of care is not satisfactory. Absci anticipates selecting a development candidate for this program in the second half of 2024.
- ABS-301 (potential first-in-class antibody for undisclosed immuno-oncology target): ABS-301 is a fully human antibody designed to bind to a novel target discovered through Absci's Reverse Immunology platform. Absci anticipates completion of mode-of-action validation studies for this program in the first half of 2025.
- Additional Internal Pipeline Programs: In addition to further development of ABS-101, ABS-201, and ABS-301, Absci expects to advance at least one additional internal asset program to a lead stage in 2024.
- Drug Creation Partnerships: Absci continues to make further progress on its existing drug creation partnerships, and continues to anticipate signing drug creation partnerships with at least four Partners in 2024, including one or more multi-program partnerships.

Absci now expects a gross use of cash, cash equivalents, and short-term investments of approximately \$75 million, below the previous expectation of approximately \$80 million, for the fiscal year ending December 31, 2024. This amount includes the expected costs associated with advancing the IND-enabling studies for ABS-101 with a third-party contract research organization.

Absci continues to focus its investments and operations on advancing its internal pipeline of programs, alongside current and future partnered programs, while achieving ongoing platform improvements and operational efficiencies. Based on the company's current plans, Absci believes its existing cash, cash equivalents, and short-term investments will be sufficient to fund its operations into the first half of 2027.

Third Quarter 2024 Financial Results

Revenue was \$1.7 million for the three months ended September 30, 2024 compared to \$0.7 million for the three months ended September 30, 2023. This increase was driven by mix of partnered programs and related progress.

Research and development expenses were \$18.0 million for the three months ended September 30, 2024 compared to \$11.0 million for the three months ended September 30, 2023. This increase was primarily driven by increased lab operations, including direct costs associated with IND-enabling studies for ABS-101, and an increase in stock compensation expense.

Selling, general, and administrative expenses were \$9.3 million for the three months ended September 30, 2024 compared to \$9.5 million for the three months ended September 30, 2023. This decrease was due to lower personnel costs and continued reductions in administrative costs, offset by an increase in stock compensation expense.

Net loss was \$27.4 million for the three months ended September 30, 2024, as compared to \$22.0 million for the three months ended September 30, 2023.

Cash, cash equivalents, and short-term investments as of September 30, 2024 were \$127.1 million, compared to \$145.2 million as of June 30, 2024.

Webcast Information

Absci will host a conference call to discuss its third quarter 2024 business updates and financial and operating results on Tuesday, November 12, 2024 at 8:00 a.m. Eastern Time / 5:00 a.m. Pacific Time. A webcast of the conference call can be accessed at investors.absci.com. The webcast will be archived and available for replay for at least 90 days after the event.

About Abeci

Absci is a data-first generative Al drug creation company that combines Al with scalable wet lab technologies to create better biologics for patients, faster. Our Integrated Drug Creation™ platform unlocks the potential to accelerate time to clinic and increase the probability of success by simultaneously optimizing multiple drug characteristics important to both development and therapeutic benefit. With the data to learn, the Al to create, and the wet lab to validate, we can screen billions of cells per week, allowing us to go from Al-designed candidates to wet lab-validated candidates in as little as six weeks. Absci's headquarters is in Vancouver, WA, with our Al Research Lab in New York City and an Innovation Center in Zug, Switzerland. Visit www.absci.com and follow us on LinkedIn (@absci), X (Twitter) (@Abscibio), and YouTube.

Forward-Looking Statements

Certain statements in this press release that are not historical facts are considered forward-looking within the meaning of the Private Securities Litigation Reform Act of 1995, Section 27A of the Securities Act of 1933, as amended, and Section 21E of the Securities Exchange Act of 1934, as amended, including statements containing the words "will," "pursues," "anticipates," "plans," "believes," "forecast," "potential," "goal," "estimates," "extends," "extends," "extends," or similar expressions. We intend these forward-

looking statements, including statements regarding our expectations related to business operations, portfolio strategy, financial performance, and results of operations, our expectations and quidance related to the success of our partnerships, the gross use of cash, cash equivalents, and short-term investments, including revised guidance, our projected cash usage, needs, and runway, our expectations regarding the signing and number of additional partners and number of programs included in such partnerships, our technology development efforts and the application of those efforts, including for generalizing our platform, accelerating drug development timelines, improving the economics of drug discovery by lowering costs, and increasing the probability of success for drug development, our ability to execute with our partners to create differentiated antibody therapeutic candidates in an efficient manner, create and execute a successful development and commercialization strategy related to such candidates with current or future partners, and design and develop differentiated therapeutics to treat disease with unmet need, our ability to market our platform technologies to potential partners, our plans related to our R&D Day scheduled for December 12, and our internal asset programs, including our clinical development strategy, the progress and timing for various stages of development including advancement to lead stage, completion of pre-clinical studies, candidate selection, IND enabling studies, initiating clinical trials and the generation and disclosure of data related to these programs, the translation of preclinical results and data into product candidates, and the significance of preclinical results, including in comparison to competitor molecules and in leading to differentiated clinical efficacy or product profiles, to be covered by the safe harbor provisions for forward-looking statements contained in Section 27A of the Securities Act and Section 21E of the Securities Exchange Act, and we make this statement for purposes of complying with those safe harbor provisions. These forward-looking statements reflect our current views about our plans, intentions, expectations, strategies, and prospects, which are based on the information currently available to us and on assumptions we have made. We can give no assurance that the plans, intentions, expectations, or strategies will be attained or achieved, and, furthermore, actual results may differ materially from those described in the forward-looking statements and will be affected by a variety of risks and factors that are beyond our control, including, without limitation, risks and uncertainties relating to obtaining and maintaining necessary approvals from the FDA and other regulatory authorities, replicating in clinical trials promising or positive results observed in preclinical studies, our dependence on third parties to support our internal asset programs, including for the manufacture and supply of preclinical and clinical supplies of our product candidates or components thereof, our ability to effectively collaborate on research, drug discovery and development activities with our partners or potential partners, our existing and potential partners' ability and willingness to pursue the development and commercialization of programs or product candidates under the terms of our partnership agreements, and overall market conditions and regulatory developments that may affect our and our partners' activities under these agreements, along with those risks set forth in our most recent periodic report filed with the U.S. Securities and Exchange Commission, as well as discussions of potential risks, uncertainties, and other

important factors in our subsequent filings with the U.S. Securities and Exchange Commission. Except as required by law, we assume no obligation to update publicly any forward-looking statements, whether as a result of new information, future events, or otherwise.

Investor Contact:

Alex Khan
VP, Finance & Investor Relations investors@absci.com

Media Contact:

press@absci.com

absci@methodcommunications.com

Absci Corporation

Unaudited Condensed Consolidated Statements of Operations

		For the Three Months Ended September 30, 2024 2023		For the Nine Months Ended September 30,		
(In thousands, except for share and per share data)				2024	2023	
Revenues	·					
Technology development revenue	\$	1,701	\$ 744	\$ 3,869	\$ 5,380	
Total revenues		1,701	744	3,869	5,380	
Operating expenses						
Research and development		17,985	11,029	45,482	35,798	
Selling, general and administrative		9,256	9,505	27,346	28,508	
Depreciation and amortization		3,355	3,513	10,155	10,515	
Goodwill impairment					21,335	
Total operating expenses		30,596	24,047	82,983	96,156	
Operating loss		(28,895)	(23,303)	(79,114)	(90,776)	
Other income (expense)						
Interest expense		(130)	(229)	(456)	(806)	
Other income, net		1,664	1,572	5,496	4,613	
Total other income, net	<u></u>	1,534	1,343	5,040	3,807	
Loss before income taxes		(27,361)	(21,960)	(74,074)	(86,969)	
Income tax expense		(37)	(34)	(49)	(52)	
Net loss	\$	(27,398)	\$ (21,994)	\$ (74,123)	\$ (87,021)	
		-		-		
Net loss per share: Basic and diluted	\$	(0.24)	\$ (0.24)	\$ (0.68)	\$ (0.95)	
Weighted-average common shares outstanding: Basic and diluted		113,613,488	92,217,234	108,665,095	91,844,221	

Absci Corporation Unaudited Condensed Consolidated Balance Sheets

	Septer	nber 30,	December 31,
(In thousands, except for share and per share data)		2024	2023
ASSETS			
Current assets:			
Cash and cash equivalents	\$	38,195	
Restricted cash		15,799	16,193
Short-term investments		88,873	25,297
Receivables under development arrangements, net		1,500	2,189
Prepaid expenses and other current assets		5,777	4,537
Total current assets		150,144	120,578
Operating lease right-of-use assets		4,223	4,490
Property and equipment, net		32,374	41,328
Intangibles, net		45,726	48,253
Restricted cash, long-term		1,155	1,112
Other long-term assets		1,609	1,537
TOTAL ASSETS	\$	235,231	\$ 217,298
LIABILITIES AND STOCKHOLDERS' EQUITY			
Current liabilities:			
Accounts payable	\$	1,672	\$ 1,503
Accrued expenses		18,248	19,303
Long-term debt		3,274	3,258
Operating lease obligations		1,573	1,679
Financing lease obligations		140	641
Deferred revenue		1,781	3,174
Total current liabilities		26,688	29,558
Long-term debt, net of current portion		2,155	4,660
Operating lease obligations, net of current portion		4.847	5,643
Finance lease obligations, net of current portion			76
Deferred tax liability, net		175	186
Deferred revenue, long-term		_	966
Other long-term liabilities		31	33
TOTAL LIABILITIES		33.896	41,122
TO THE EIRISIA THEO		00,000	11,122
STOCKHOLDERS' EQUITY			
Preferred stock, \$0.0001 par value		_	_
Common stock, \$0.0001 par value		11	9
Additional paid-in capital		681,691	582,699
Accumulated deficit		180,618)	(406,495)
Accumulated other comprehensive income (loss)	,	251	(37)
TOTAL STOCKHOLDERS' EQUITY		201,335	176,176
TOTAL LIABILITIES AND STOCKHOLDERS' EQUITY			\$ 217.298
TOTAL ENDICTIES AND STOCKHOLDERS EQUIT	<u> </u>	.00,201	¥ 217,290



CORPORATE PRESENTATION FALL 2024
COPYRIGHTE 2024 ABSCI CORPORATION. | ALL RIGHTS RESERVED.

from abscl import genetic_algorithm; parameters=["maximize]binding_affinity:pH=7.5", "minimize]binding_affinity:pH=6.0", "maximize]binding_affinity:pH=6.0", "maximize]binding_affinity:pH=6.0", "maximize]binding_affinity:pH=6.0", "maximize]binding_affinity:pH=6.0", "maximize]binding_affinity:pH=6.0", "maximize]binding_affinity:pH=6.0", "maximize]binding_affinity:pH=6.0", "maximize]binding_affinity:pH=6.0", "maximize]binding_affinity:pH=6.0", "minimize]binding_affinity:pH=6.0", "minimize]binding

Disclaimers

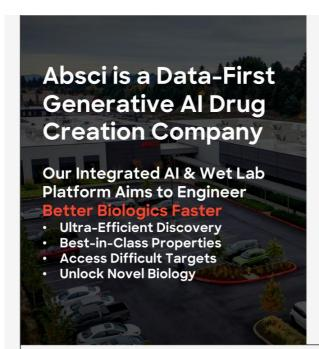
Forward-Looking Statements

Certain statements in this presentation that are not historical facts are considered forward-looking within the meaning of the Private Securities Litigation Reform Act of 1995, Section 27A of the Securities Act of 1933, as amended, and Section 21E of the Securities Exchange Act of 1934, as amended, including statements containing the words "will," "may," "anticipates," "plans," "believes," "forecast," "estimates," "expects," "predicts," "advancing," "aim," "potential," and "intends," or similar expressions. We intend these forward-looking statements, including statements regarding our strategy, estimated speed, cost advantages, improved success rates, and expanded intellectual perpet yopportunities from developing theraperucis leveraging our Al droug creation platform, potential milestone and royalty payments due under our collaboration agreements, projected costs, prospects, plans and objectives of management, our technology development efforts and the application of those efforts, including for generalizing our platform, accelerating drug discovery and development timelines, increasing probability of successful drug development and development activities related to drug creation partnerships and our internal therapeutic asset programs, the progress, milestones and success of our internal asset programs, including ABS-101, including our clinical development strategy, the progress and timing for various stages of development including andidate selection, IND enabling studies, initiating clinical trials and the generation and disclosure of data related to these programs, the translation of preclinical results and data into product candidates, active the supplies of the securities Exchange of preclinical results and data into product candidates, and the significance of preclinical results and the significance of preclinical results and the significance of preclinical results and the significance of the securities Exchange Act, and we make this statement for purposes of complying with those safe harbor provisions.

Market and Statistical Information
This presentation also contains estimates and other statistical data made by independent parties and by us relating to market size and growth and other industry data. These data involve a number of assumptions and limitations, and you are cautioned not to give undue weight to such estimates. We have not independently verified the data generated by independent parties and cannot guarantee their accuracy or completeness.

Trademark usage
This presentation/document/webpage contains references to our trademarks and service marks and to those belonging to third parties. Absciø, the Absci logo mark (a), SoluProø, Bionic SoluProø, and SoluProø, and

COPYRIGHTE 2024 ABSCI CORPORATION. | ALL RIGHTS RESERVED.



DIFFERENTIATED LAB-IN-A-LOOP:
'DATA TO TRAIN',
'AI TO CREATE', &
'WET LAB TO VALIDATE' IN RAPID
6-WEEK CYCLES

PLATFORM VALIDATED THROUGH
INDUSTRY-LEADING PARTNERSHIPS
INCLUDING WITH ASTRAZENECA, MERCK
AND NVIDIA

INTERNAL PIPELINE OF POTENTIALLY 'BEST-IN-CLASS' & 'FIRST-IN-CLASS' ASSET PROGRAMS FOCUSED ON CYTOKINE BIOLOGY

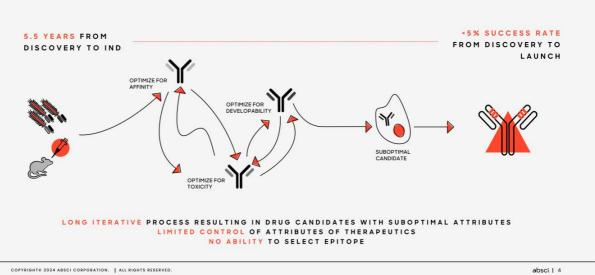
LEAD ASSET ABS-101, A DIFFERENTIATED TL1A ANTIBODY DESIGNED USING ABSCI'S DE NOVO AI ADVANCING TOWARDS CLINIC IN 1H 2025

COPYRIGHTS 2024 ABSCI CORPORATION. | ALL RIGHTS RESERVED.

absci. I

THE PROBLEM - CURRENT NEED FOR GENERATIVE AI

The Drug Discovery Paradigm is Ripe for Disruption



COPYRIGHTE 2024 ABSCI CORPORATION. | ALL RIGHTS RESERVED.

WHY HASN'T GENERATIVE AI TRANSFORMED BIOLOGIC DRUG DISCOVERY?

Unlocking the Potential of Generative AI in Biology Requires Scalable Biological Data









Limited Public Data and technologies to scale data

BIOLOGICS REQUIRE LIVING ORGANISMS TO PRODUCE DRUG VARIANTS FOR TESTING



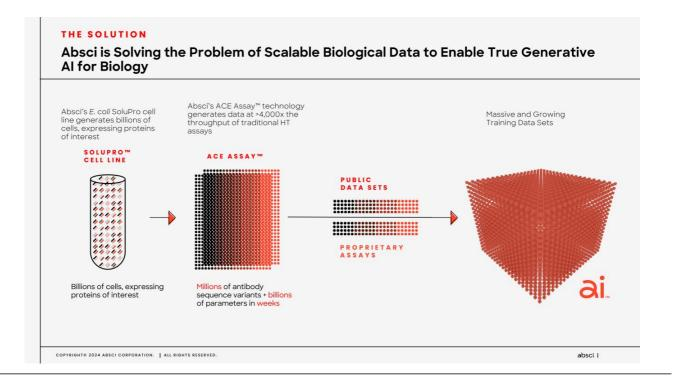
Consistent and accurate data is limited

UNLOCKING THE POTENTIAL OF GENERATIVE AI IN BIOLOGY...



...requires generating scalable biological data

COPYRIGHTS 2024 ABSCI CORPORATION. | ALL RIGHTS RESERVED.

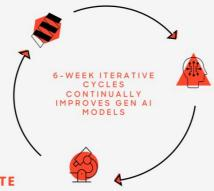


Integrated Drug Creation™ Platform: Lab-in-a-Loop + Proprietary Data + Advanced Generative Al Models

DATA TO TRAIN

Wet lab assays generate massive quantities of high-quality data for generative AI model training

- ACE Assay[™] measures binding affinity and target specificity of millions of antibody sequences in a single week.
- ACE Assay[™] data is combined with additional proprietary generated data and public data sets.



AI TO CREATE

Advanced generative AI models used to create antibodies and next-gen biologics through de novo design and optimization

- De novo antibody creation is prompted with antigen structure, epitope location, and framework sequences and returns designed CDRs
- Proprietary generative AI models use architectural innovations to access a massive sequence search space, up to "20-5", to design antibody-antigen complex structures and sequences in silico

WET LAB TO VALIDATE

77,000 sq ft+ lab to validate AI-generated designs

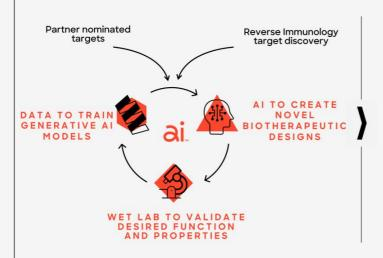
- Assess binding affinity and target specificity for up to 3 million of ranked antibody sequences from billions of Al-designed antibodies.

 Bernard Self-association Polyreactivity FcRn recycling Hydrophobicity Solubility Thermostability Resistance to stress

COPYRIGHT® 2024 ABSCI CORPORATION. | ALL RIGHTS RESERVED.

absci I 7

Absci's Integrated Drug Creation™ Platform to Engineer Optimal Drug Attributes



ENGINEER-IN OPTIMAL ATTRIBUTES OF THERAPEUTIC ANTIBODIES

- o EPITOPE SPECIFICITY
- OPTIMIZE EPITOPE INTERACTION
 - DESIRED MOA
- o ENHANCED POTENCY
- ENHANCED DEVELOPABILITY
- o DIFFERENTIATED FEATURES

COPYRIGHTS 2024 ABSCI CORPORATION. | ALL RIGHTS RESERVED.

Absci is the first to design and validate novel antibodies* using zero-shot generative Al



*MAR 2023 - UPDATED JAN 2024
Functional wet-lab validation of novel
antibodies designed using zero-shot
generative AI - demonstrating the potential
to go from target to therapeutic antibody at a click of a button



DEC 2023

in vitro validated antibody design against multiple therapeutic antigens using generative inverse folding model (Shanehsazzadeh et al. 2023)



AUG 2022

Used artificial intelligence to simultaneously optimize multiple parameters important to drug discovery and development (Bachas et al. 2022)

COPYRIGHTS 2024 ABSCI CORPORATION. | ALL RIGHTS RESERVED.

Leveraging Generative AI Capabilities to Access Novel Biology and Rapidly Design Therapeutics with Best-in-Class Properties

Design of therapeutic antibodies to novel and challenging targets

• Novel targets including GPCRs and ion channels

Rapid design of fast follower therapeutic antibodies to validated targets

- 12-14 months to Drug Candidate
- Best-in-class Potential



- Epitope specificity Global epitope landscaping to identify epitopes with desired MoA Local epitope landscaping to identify desired epitope interactions for potentially improved potency and MoA



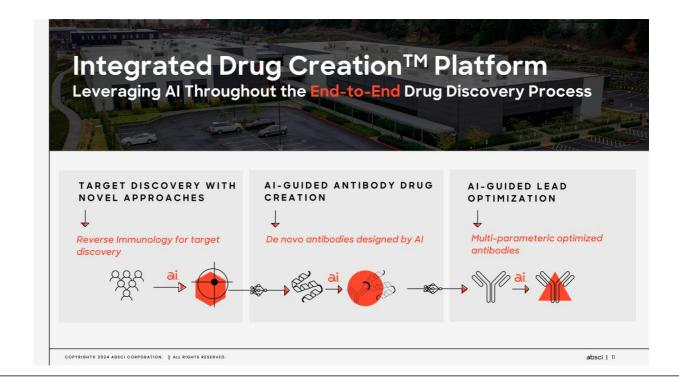
- Local epitope interface evolution to improve desired epitope interactions for potentially improved potency and desired MoA
- ✓ Multi-parametric developability optimization



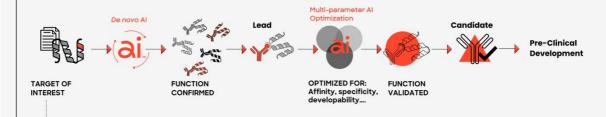
Novel Features:

- pH depending binding Half-life extension Multi-valency / multiple targets

COPYRIGHTE 2024 ABSCI CORPORATION. | ALL RIGHTS RESERVED.



Generative AI Drug Creation™ workflow



Absci works with its partners to set the goals of partnership programs:

- (1) Target antigen
- (2) Target antigen epitope(s) if known OR global epitope landscaping to identify optimal epitope / MOA
- (3) Drug modality, e.g. mAb, bi-specific, fusion protein
- (4) Target TPP parameters

COPYRIGHTE 2024 ABSCI CORPORATION. | ALL RIGHTS RESERVED.

VALUE DRIVERS

Platform Enables the Potential to Deliver Differentiated Biologics, Faster at Lower Cost

ACCESS NOVEL DISEASE BIOLOGY



Ability to address elusive drug targets, e.g. GPCRs, Ion Channels

ENABLING FIRST-IN-CLASS

INCREASED PROBABILITY OF SUCCESS



Superior Drug Attributes and Multidimensional optimization creates higher quality biologics

ENABLING BEST IN CLASS & HIGHER PROGRAM NPVS

REDUCED TIME & COST TO CLINIC



2 years and \$14-16M from Target to IND; significant reduction compared to industry estimates

FASTER TIME TO IND

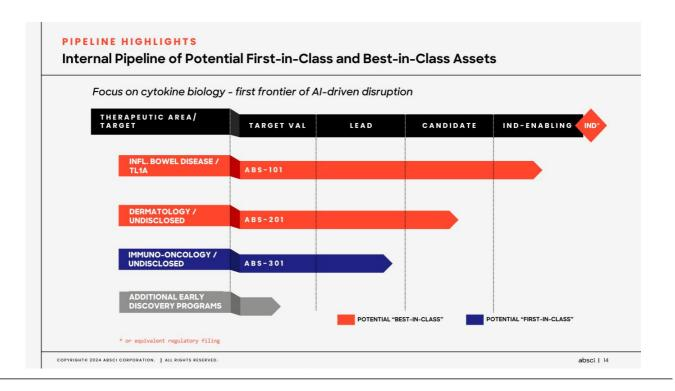
EXPANDED INTELLECTUAL PROPERTY SPACE



Generates broader IP for First-in-Class therapies and finds new IP for Best-in-Class therapies

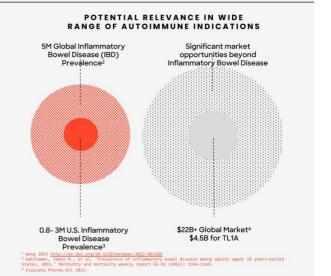
ENHANCED IP PROTECTION

COPYRIGHTS 2024 ABSCI CORPORATION. | ALL RIGHTS RESERVED.



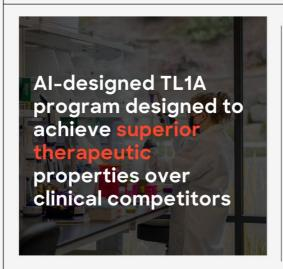
Clinically Validated Mechanism of Action in Large Underserved Market

TL1A: DR3 SIGNALING CLINICALLY SHOWN TO INDUCE PRO-INFLAMMATORY RESPONSES Soluble TL1A T-Cell Signaling Signaling Inflammation Fibrosis



COPYRIGHTE 2024 ABSCI CORPORATION. | ALL RIGHTS RESERVED.

Potential Best-in-Class TL1A mAb Designed using Generative AI



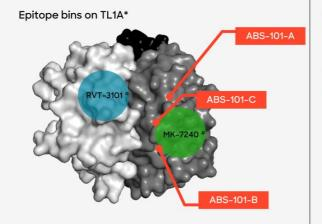
- O DE NOVO AI-DESIGNED AND AI-OPTIMIZED
 - Target to promising candidates in just over 1 year
- O SUPERIOR PRE-CLINICAL PROFILE AND POTENTIAL FOR SUPERIOR CLINICAL PROFILE

 - High Affinity & Potency
 High affinity to both the TL1A trimer and monomers
 - Extended Half-life & Longer Dosing Intervals
 - Q8W to once quarterly
 - Low immunogenicity

 - Sub-Q DosingHigh bioavailability
 - Favorable Developability
- O DIFFERENTIATED INTELLECTUAL PROPERTY

COPYRIGHTS 2024 ABSCI CORPORATION. | ALL RIGHTS RESERVED.

Al Platform Designed Leads Span Diverse Set of Epitopes Leading to IP Differentiation and Superior Preclinical Profile



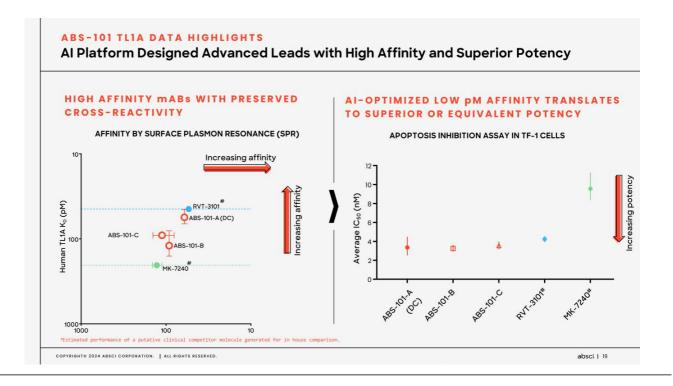
- Absci selected hypothesized immuno-privileged epitope for de novo model. Epitope also selected to enable both TL1A monomer and trimer binding
- De novo model performed local epitope landscaping
- Al Lead Optimization model performed further local epitope evolution
- 3 lead candidates identified with novel epitope interactions → improved affinity and potency

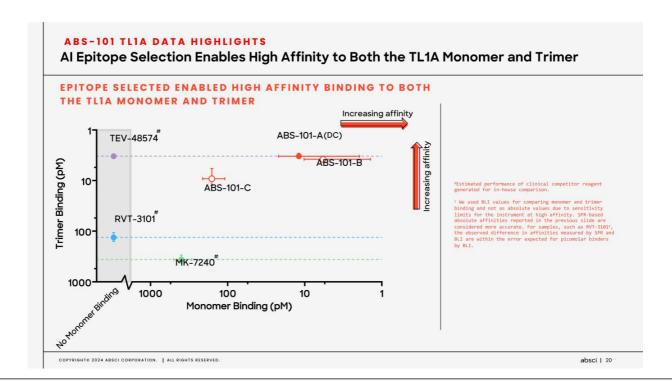
 - * Epitope binning by BLI competition experiment #Estimated performance of clinical competitor reagent generated for comparison

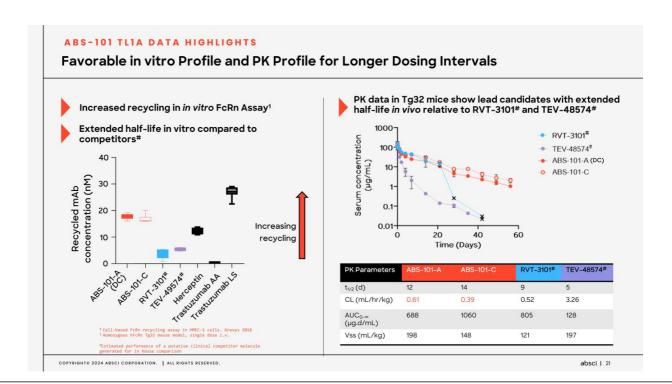
COPYRIGHTE 2024 ABSCI CORPORATION. | ALL RIGHTS RESERVED.

Potential Best-in-Class TL1A mAb Designed using Generative Al Al LEAD-OPTIMIZATION Candidate TL1A Target identified Function confirmed Multi-parametrically optimized Functionally validated

COPYRIGHTE 2024 ABSCI CORPORATION. | ALL RIGHTS RESERVED.







2-3X LONGER HALF-LIFE IN NHPs

2-3x Extended Half-life in Non-Human Primates (NHPs) Compared to First- Gen Clinical Competitors

103 ABS-101-A MK-7240 RVT-3101

Time (days)

2-3X EXTENDED HALF-LIFE IN NHPS SUPPORTS POTENTIAL LONGER DOSING INTERVALS

Extended half-life of 2-3-fold over first-gen clinical competitors to support Q8W-Q12W dosing interval.

ABS-101 shows enhanced biodistribution in NHPs, compared to antibodies in clinical development. Potential therapeutic advantage due to faster tissue penetration, likely without the need for a loading dose.

HIGH CONCENTRATION FORMULATION ENABLES SUBCUTANEOUS INJECTION

Successful development of high-concentration drug substance formulation at 200mg/mL to enable subcutaneous injection.

COPYRIGHTS 2024 ABSCI CORPORATION. | ALL RIGHTS RESERVED.

AI Platform Designed ABS-101 Aims for Optimal Therapeutic Profile

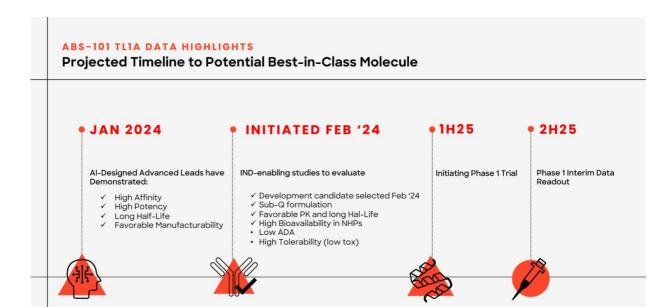
ATTRIBUTE	ABS-101 PROGRAM*	MERCK (PROMETHEUS) MK-7240	ROCHE (ROIVANT) RVT-3101	SANOFI (TEVA) TEV-48574
High affinity/potency	✓	×	√	✓
Monomer and trimer TL1A binding	√	✓	×	×
Low Immunogenicity**	√	√1	X ^{1,3}	_
High Bioavailability	✓	√1	×1.4	_
Sub-Q injection	✓	√5	√6	X ⁷
Q8W to once quarterly dosing	✓	X ^{1,2}	X ^{1, 2}	× ⁸

*ABS-101 parameters projected from in silico, in vitro, and in vivo (NHP) metrics and modeled exposure with %-life extension.
** Low score by in silico immunogenicity metrics and low results in ex vivo T-cell assay.

Essed on Phase 2 data 2 Dece monthly design regimen 2 EX of Phia participants developed ADA, likely due to formation of large immune complexes. Danese et a 2021 https://doi.org/10.1086/j.cgh.2011.06.011 Stiph dose intravenous dose, Followed by high dose subcutaneous administration, based on Phase 3 protocol Unknown if injection or infusion. NCT06052859, NCT06438881
* Expected commercial form factor

* Expected commercial form factor * Administered by subcutameous infusion, not injection, based on Phase 2 protocol, NCT05499130, NCT056688 * Raced on Phase 2b protocol, NCT056688913

COPYRIGHTE 2024 ABSCI CORPORATION. | ALL RIGHTS RESERVED.



COPYRIGHTE 2024 ABSCI CORPORATION. | ALL RIGHTS RESERVED.

RECENT PARTNERSHIPS

Over \$900M + Royalties of Deal Value in H2 2023



"This collaboration is an exciting opportunity to utilize Absci's de novo AI antibody creation platform to design a potential new antibody therapy in oncology."

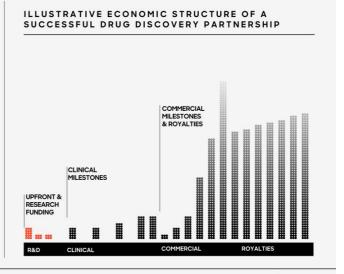
DR. PUJA SAPRA

AstraZeneca, SVP, Biologics Engineering & Oncology Targeted Delivery

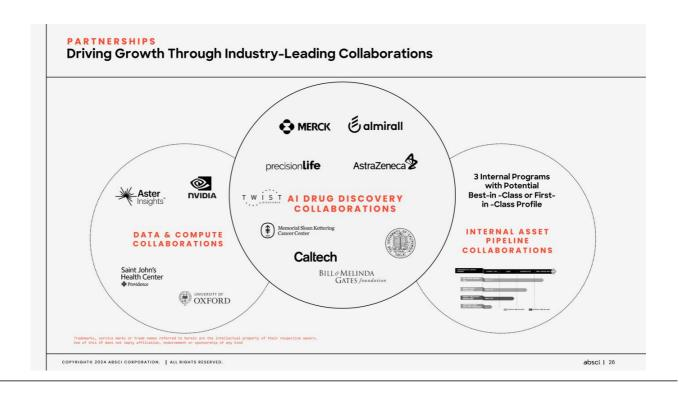


"Almirall chose Absci because their de novo platform brings truly novel innovation in solving the industry's most challenging targets facing high unmet medical need."

DR. KARL ZIEGELBAUERAlmirall, Chief Scientific Officer and EVP of Research & Development



COPYRIGHTS 2024 ABSCI CORPORATION. | ALL RIGHTS RESERVED.



WORLD CLASS TEAM

Leadership Team of Innovators Across AI and Biotech to Transform Drug Discovery

LEADERSHIP TEAM











Shire CRISPR GINKGO BIOWORKS





illumına



AstraZeneca **∲**









PHILIPS















Redmile Group


 ∞ Meta

Microsoft

COPYRIGHTE 2024 ABSCI CORPORATION. | ALL RIGHTS RESERVED.

WELL-POSITIONED TO DELIVER

Absci's Talent and Infrastructure for Better Biologics Faster



Unlimiters with deep experience in AI, drug discovery, >160 immunology, and synthetic biology

Leading AI team with expertise from:

⊚ ⊓VIDIA Google IIII HARVARD SOPENAI

Research Stanford University

Biologics drug discovery expertise from:

BROAD

₽Pfizer **∠Shire**

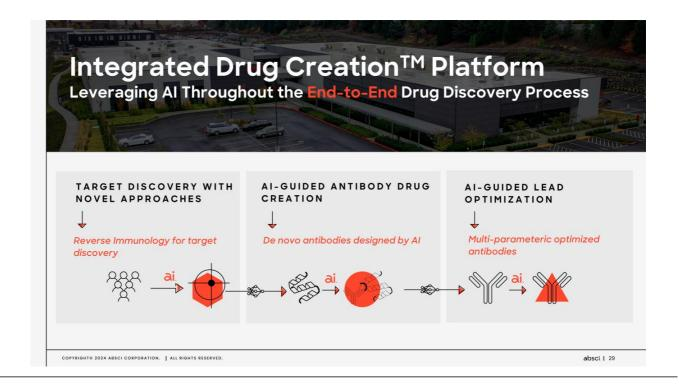
AstraZeneca 🕏 OXFORD

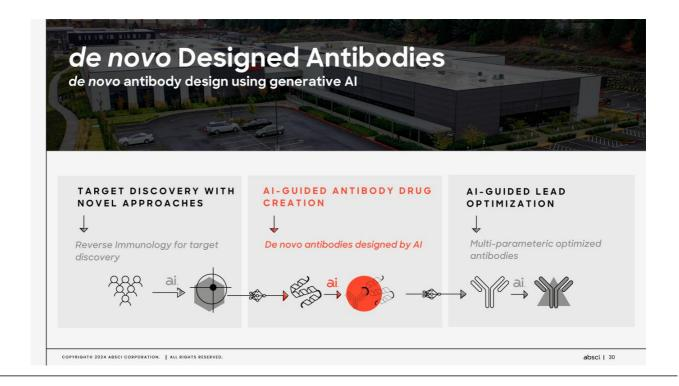
77,000+ Square Feet

State-of-the-art drug creation and wet lab space in Vancouver WA, Absci Al Research (AAIR) lab in NYC, and the Innovation Centre in Zug Switzerland

>\$520M Capital raised to date

COPYRIGHTE 2024 ABSCI CORPORATION. | ALL RIGHTS RESERVED.





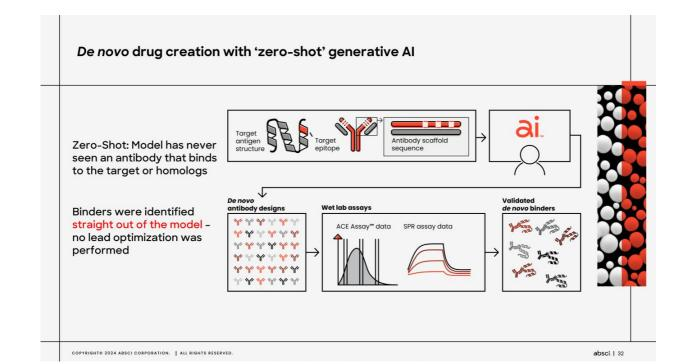
Generative AI Drug Creation™ Workflow



Absci works with its partners to set the goals of partnership programs:

- (1) Target antigen
- (2) Target antigen epitope(s) if known OR global epitope landscaping to identify optimal epitope / MOA
- (3) Drug modality, e.g. mAb, bi-specific, fusion protein
- (4) Target TPP parameters

COPYRIGHTS 2024 ABSCI CORPORATION. | ALL RIGHTS RESERVED.



DE NOVO DESIGN

Example: de novo design of HER2 antibodies

POC MODEL

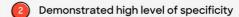
Demonstration of 'zero shot' model by designing HCDR3 and HCDR123 for HER2

Assessed multiple parameters:

- Binding rates
- Sequence diversity
- Immunogenicity
- Functionality
- Developability

POC DEMONSTRATED





Demonstrated higher potency vs Trastuzumab in vitro

Achieved multi-dimensional lead optimization
• Desired cross-species reactivity and specificity

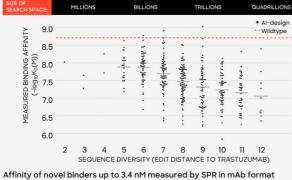
Optimal developability

COPYRIGHTS 2024 ABSCI CORPORATION. | ALL RIGHTS RESERVED.

DE NOVO DESIGN OF HER2 ANTIBODIES

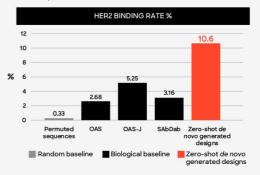
Al Generated Diverse, Novel & High Affinity Binders that Outperforms Biological Baseline

Diverse, novel, high affinity binders • Up to 12 mutations in a CDR region of 13 amino-acids (Search space of 2013)



Outperforms biological baseline

• De novo designed HCDR3s achieve a 4-fold improvement over random OAS baseline

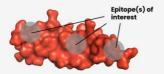


COPYRIGHTS 2024 ABSCI CORPORATION. | ALL RIGHTS RESERVED.

De novo and Lead Optimization AI models further enable global and local epitope landscaping

Epitope landscaping and interface evolution can be used to improve affinity, potency and to potentially uncover novel Mechanisms of Action (MoAs)

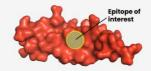
GLOBAL EPITOPE LANDSCAPING



de novo Al model

De novo AI model allows sampling multiple epitope interfaces across the antigen to locate desired MoA

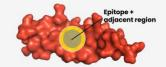
LOCAL EPITOPE LANDSCAPING



de novo Al model

Once an epitope is selected the *de novo* model exhaustively samples the interface contacts with the designated epitope to further refine potency and MoA

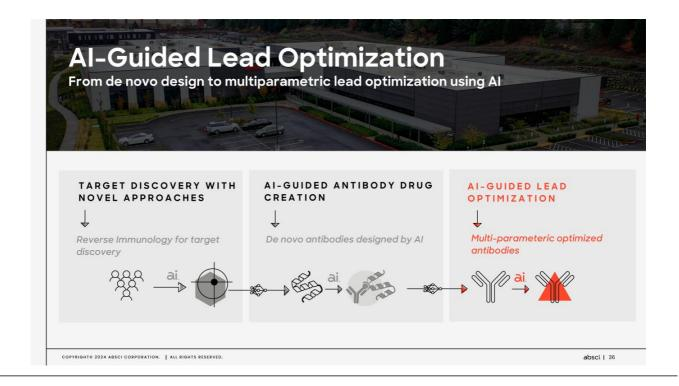
LOCAL INTERFACE EVOLUTION



Al lead optimization model

In addition to optimizing antibody variants for developability, the AI lead optimization model samples the epitope interface with its surrounding adjacent region to further improve potency and MoA

COPYRIGHTS 2024 ABSCI CORPORATION. | ALL RIGHTS RESERVED.



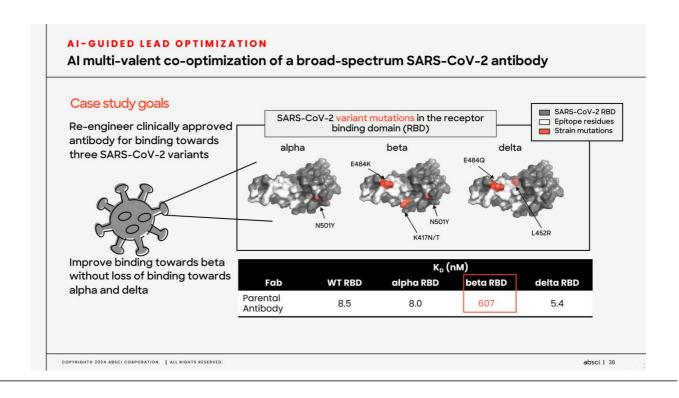
Generative AI Drug Creation™ Workflow



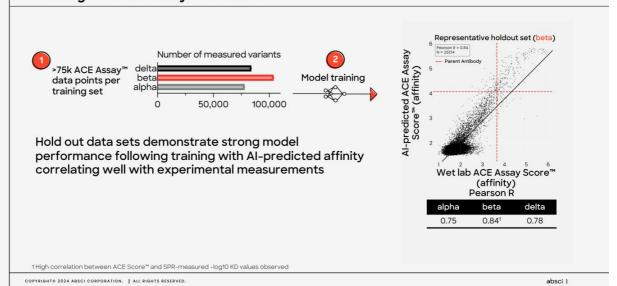
Absci works with its partners to set the goals of partnership programs:

- (1) Target antigen
- (2) Target antigen epitope(s) if known OR global epitope landscaping to identify optimal epitope / MOA
- (3) Drug modality, e.g. mAb, bi-specific, fusion protein
- (4) Target TPP parameters

COPYRIGHTS 2024 ABSCI CORPORATION. | ALL RIGHTS RESERVED.



Absci's ACE Assay™ Platform Generates Large, High Quality Training Data Enabling in silico Affinity Predictions

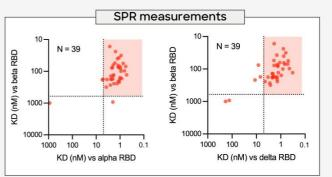


AI Model Searches Mutational Space and Top Predictions are Validated



Binders predicted to have the best binding towards all three SARS-CoV-2 variants are assessed in the lab by SPR

79% (31/39) of evaluated predictions exhibit higher binding affinity than parent antibody to alpha and beta and delta



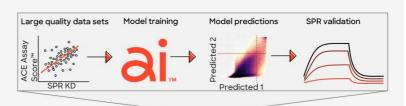
COPYRIGHTE 2024 ABSCI CORPORATION. | ALL RIGHTS RESERVED.

Al co-optimized binding to multiple SARS-CoV-2 variants

Case study outcome

Al-guided lead optimization platform delivers antibodies with improved binding towards all three desired variants





Fab	nM KD (fold improvement)			
Fab	alpha RBD	beta RBD	delta RBD	
Parental antibody	8.0	607	5.4	
ABSCI001	2.7 (3x)	16 (37x)	1.9 (3x)	
ABSCI002	1.5 (5x)	24 (25x)	0.8 (7x)	
ABSCI003	0.9 (9x)	32 (19x)	0.6 (9x)	
ABSCI004	1.1 (7x)	37 (16x)	1.4 (4x)	
ABSCI005	1.3 (6x)	40 (15x)	0.8 (7x)	

COPYRIGHTE 2024 ABSCI CORPORATION. | ALL RIGHTS RESERVED.

Novel AI-designed functionalities

DE NOVO DESIGN & AI-GUIDED LEAD OPTIMIZATION FOR IMPROVED THERAPEUTIC FUNCTIONALITIES

Half-life extension



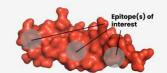
- Extend half-life through augmenting Fc-mediated recycling
- Reduces dosing intervals and lowers risk of C_{max} driven adverse
- · Improves pharmacokinetic profile

Multi-valency



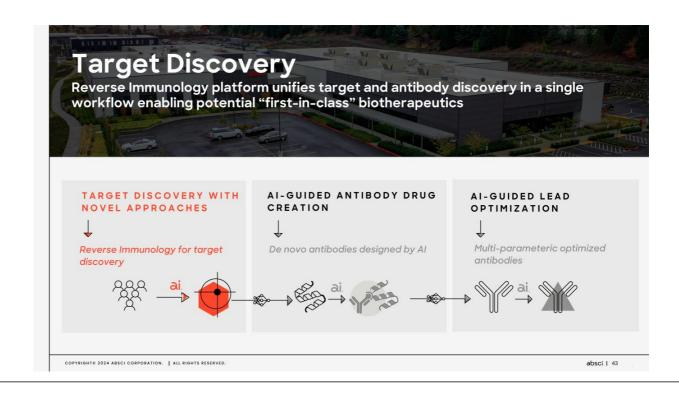
- Increased efficacy by simultaneous binding to multiple desired isoforms
- Broad spectrum antibodies with simultaneous binding to multiple viral variants for infectious diseases
- Cross-species binding for improved success rates and speed

Epitope selection



- Global landscaping assess multiple epitopes of interest for the desired functionality
- Local landscaping evaluates a diverse set of interfaces of a specific epitope
- Interface refinement with lead optimization models for improved potency and / or developability

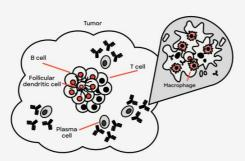
COPYRIGHTS 2024 ABSCI CORPORATION. | ALL RIGHTS RESERVED.



Reverse Immunology: Target and Antibody Discovery Simultaneously Assemble antibodies and de-orphan Pre-Clinical Development Absci partners with leading health institutions for patient samples: Asser Insights Avera Health Saint John's Cancer Institute University of Oxford, Kennedy Institute of Rheumatology Absci Partners with leading health institutions for patient samples:

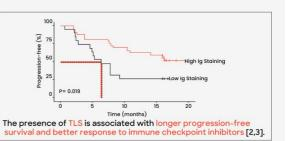
TARGET DISCOVERY

Tertiary lymphoid structures (TLS): the cornerstone of Absci's Reverse Immunology approach



TLS are centers of immune activity (B-cell proliferation and antibody production) that develop in chronically inflamed tissues [1].

Antibodies from TLS are specialized for local antigens and play a significant role in the progression of chronic diseases and cancer, setting them apart from the general population of antibodies in the peripheral blood [2].



- Rapidly growing evidence illustrates correlation between TLSderived antibodies in the tumor microenvironment and positive clinical outcomes [2].
- TLS-derived antibodies have been shown to be associated with apoptosis of cancer cells in patients [2].

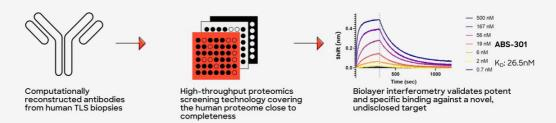
[1] Pipi et al. "Tertlary lymphoid structures: autoimmunity goes local." Frontiers in immunology (2018) [2] Meylan et al. "Tertlary lymphoid structures generates and propagate anti-tumor antibody-producing plasma cells in renal cell cancer." immunity (2022) [3] Helminik et al. "8 cells and tertlary lymphoid structures promote immunotherapy response." Nature (2020)

COPYRIGHTS 2024 ABSCI CORPORATION. | ALL RIGHTS RESERVED.

bsci. I

TARGET DISCOVERY: ABS-301

Identification of a Novel Immunomodulatory Antibody ABS-301

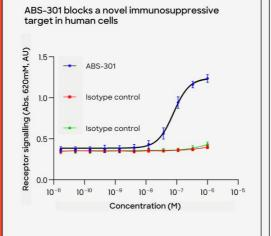


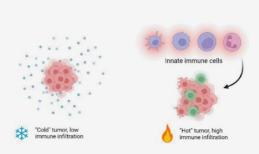
ABS-301: RECONSTRUCTED PATIENT-DERIVED ANTIBODY SHOWS HIGHLY SPECIFIC AND POTENT BINDING TO A NOVEL TARGET WITH POTENTIAL IN IMMUNO-ONCOLOGY.

COPYRIGHTE 2024 ABSCI CORPORATION. | ALL RIGHTS RESERVED.

TARGET DISCOVERY: ABS-301

ABS-301: Patient-derived Antibody Blocks a Novel Immunosuppressive Target





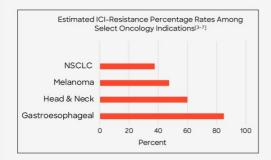
Hypothesis: Tumors upregulate ABS-301's target as an immune evasion strategy to limit immune infiltration. ABS-301 treatment in cancer may release immune suppression and permit immune cells to infiltrate the tumor, allowing for a robust anti-tumor response.

Preliminary evidence suggests that this immune escape mechanism might be independent of known immune checkpoints such as the PD1/PD-L1 axis.

COPYRIGHTS 2024 ABSCI CORPORATION. | ALL RIGHTS RESERVED.

TARGET DISCOVERY: ABS-301

ABS-301 has Broad Potential in Immuno-oncology



Comprehensive profiling of ABS-301's immuno-oncological potential in progress.

Indication	US Estimated New Cases in 2023 [1]	Estimated Global Therapeutics Market (2028) ^[2]
NSCLC	238K	\$56B
Melanoma	98K	\$14B
Head & Neck	54K	\$5B
Gastroesophageal	48K	\$3B

- Siegel et al, CA, 2023, 73 (1), 17-48
 Evaluate Pharma
 Baxter et al, Br J Cancer 125, 1068-1079 (2021)
 Lim, S.Y. et al, Nat Commun 14, 1516 (2023)
 Zhou S et al, Front Immunol., 2023, 14:1129465
 Huang Y et al, Cancers (Basel), 2023, 15(10):2733
 Oualla K et al, Cancer Control, 2021, 10732748211004878

COPYRIGHTS 2024 ABSCI CORPORATION. | ALL RIGHTS RESERVED.

absci.



This revolution is only just beginning.

ABSCI CORPORATION 2024 ALL RIGHTS RESERVED

absci. 49